



November 11th 2013



Disclaimer

This document includes only summary information and does not intend to be comprehensive. Facts, figures and opinions contained herein, other than historical, are "forward-looking" statements". These statements are based on currently available information and on best estimates and assumptions believed to be reasonable by the Company. These statements involve risks and uncertainties beyond the Company's control. Therefore, actual results may differ materially from those stated by such forward-looking statements. The Company expressly disclaims any obligation to review or update any forward-looking statements, targets or estimates contained in this document to reflect any change in the assumptions, events or circumstances on which such forward-looking statements are based unless so required by applicable law.



Q3 2013 Highlights

Eduardo Sanchiz, CEO



Solutions with you in mind

Key messages from CEO (I)

- Company fully focused on successful launch execution :
 - ✓ Eklira[®] launched in Q3 in Canada (5th largest LAMA market) and 3 European countries
 - ✓ Constella® now present in 9 European countries
 - ✓ New Sativex® price agreed in Germany, stepping-up commercial efforts
 - Dermatology franchise continues growth
- Nearly 30 country launches performed in 2013, up to 30 additional planned in 2014



Key messages from CEO (II)

- Financial performance in line with expectations and reiterating guidance
- Eklira[®] now leads Almirall's sales

- Aclidinium + formoterol combo submitted for approval in EU
- Positive respiratory data presented at key congresses
- MABA started Phase I (LAS190792)



Q3 2013
Financial Results

Daniel Martinez, CFO



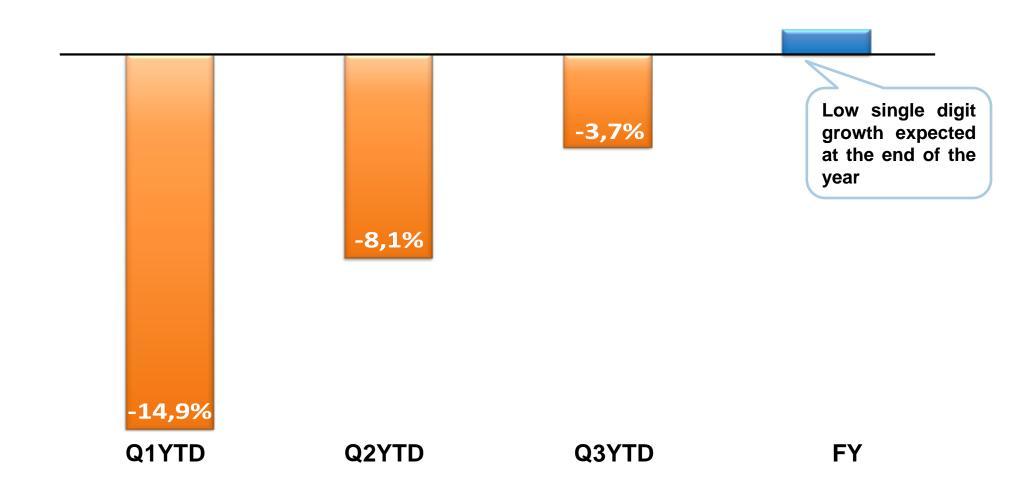
Q3 2013 Financial Highlights

- Net Sales (-3.7%), Total Revenues (-13.5%) progressing as guided. Q3 '13 vs Q3 '12 showed strong growth in sales (+6.6%)
- Sustained improvement in Gross Margin (66% vs 61.6% in FY2012)
 expecting around 65% FY2013
- 20% increase in SG&A spend as guided to support new launches, partially offset by lower R&D (-22%)
- Equity represents 70% of Total Assets
- Cash position: € 49MM
- Financial guidance reiterated



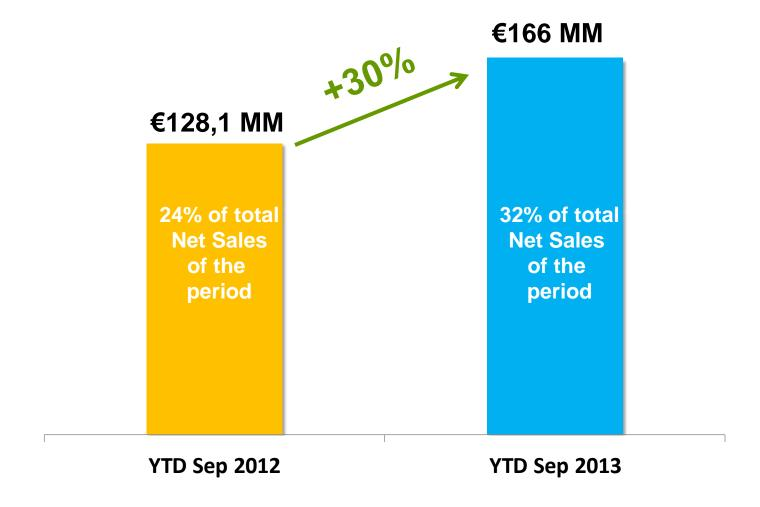
Quarterly progression of Sales during 2013

(proportions are only indicative)



Growing contribution of the new platforms of growth

Includes, Eklira®, Constella®, Sativex® and Derma



Income Statement

€ Million	YTD Sep 2013	YTD Sep 2012	% var
Total Revenues	611,4	706,7	(13,5%)
Net Sales	511,3	531,1	(3,7%)
Other Income	100,1	175,6	(43,0%)
Cost of Goods	(174,4)	(211,6)	(17,6%)
Gross Profit	336,9	319,5	5,4%
% of sales	65,9%	60,2%	
R&D	(90,7)	(116,5)	(22,1%)
% of sales	(17,7%)	(21,9%)	
SG&A	(337,4)	(280,2)	20,4%
% of sales	(66,0%)	(52,8%)	
Other Op. Exp	(1,3)	2,0	(165,0%)
EBIT	7,6	100,4	(92,4%)
% of sales	1,5%	18,9%	
Depreciation	51,7	49,6	4,2%
% of sales	10,1%	9,3%	
EBITDA	59,3	150,0	(60,5%)
% of sales	11,6%	28,2%	
Sale of noncurrent assets / Other	(6,5)	0,0	n.m.
Net financial income / (expenses)	(3,6)	(2,9)	24,1%
Profit before tax	(2,5)	97,5	(102,6%)
Corporate income tax	24,3	(6,1)	n.m.
Net income	21,8	91,4	(76.1%)
Normalized Net Income	21,8	91,4	(76,1%)
Earnings per share (€)	0,13 €	0,54 €	
Normalized Earnings per share (€)	0,13 €	0,54 €	
Nu. of employees end of period	2.959	2.788	6,1%

- ✓ Improvement of 9MNet Sales evolution(-3.7% vs -8.1% in H1)
- ✓ Net Sales up nearly7% in Q3'13 vs Q3'12
- ✓ SG&A still a priority to support new launches

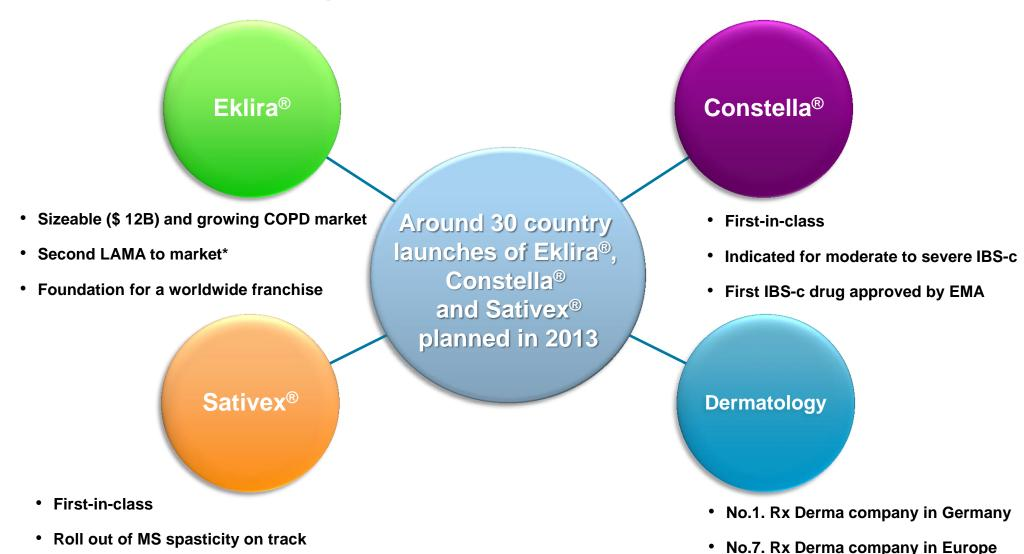


Growth platforms

Steve Lewington
Senior Director Global Marketing
& Medical Affairs



Four platforms of growth with transformational potential



Phase III in oncological pain reads out 2014



Late stage pipeline progressing

^{*} In the US and some European countries

Eklira[®] Genuair[®] / Bretaris[®] Genuair[®]

& Tudorza™ Pressair™


(aclidinium bromide)

Eklira® Scorecard

As of September 30th 2013



AB Market Share Among LAMAs (in values)*



^{*} Source : IMS



Eklira Launches Scorecard

Up to 14 launches planned in H1 of 2014





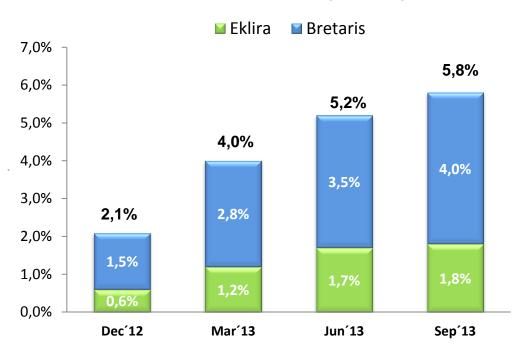


Eklira® Genuair® / Bretaris® Genuair®

Sales evolution in Germany



AB's share of LAMAs (in values)



Source: IMS Audited Sales Sep 2013



% Share of Voice COPD drugs ²

COPD Drugs Include: LAMA, ICS, LABA, LABA+ICS, SAMA, SABA+SAMA, PDE-4 inh



¹ In values. Source: IMS Audited Sales Sep 2013

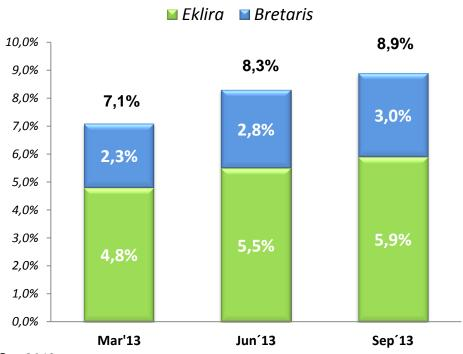
² Source: Cegedim-Reportive Sep-13

Eklira® Genuair® / Bretaris® Genuair®

Sales evolution in Spain



AB's share of LAMAs (in values)



Source: IMS Audited Sales Sep 2013



% Share of Voice COPD drugs ²

COPD Drugs Include: LAMA, ICS, LABA, LABA+ICS, SAMA, SABA+SAMA, PDE-4 inh



¹ In values. Source: IMS Audited Sales Sep 2013

² Source: Cegedim-Reportive Sep-13

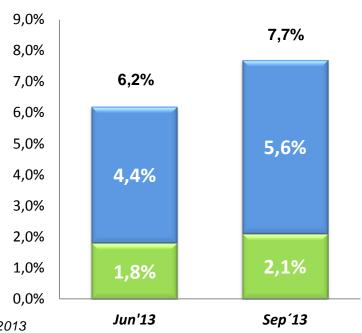
Eklira® Genuair® / Bretaris® Genuair®

Sales evolution in Italy









Source: IMS Audited Sep 2013

Market share among new LAMAs ¹ 51% % Share of Voice COPD drugs ²

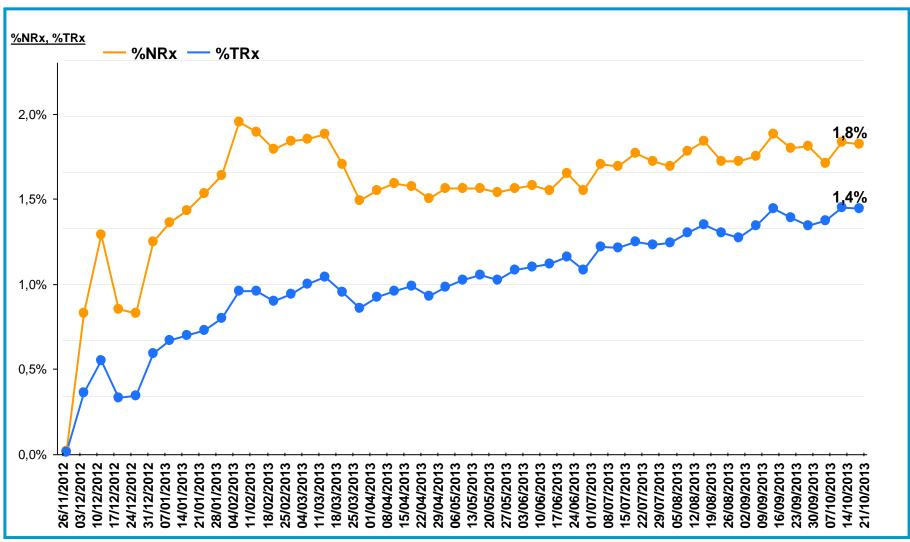
COPD Drugs Include: LAMA, ICS, LABA, LABA+ICS, SAMA, SABA+SAMA, PDE-4 inh

¹ In values. Source: IMS Audited Sales Sep 2013

² Source: Cegedim-Reportive Sep-13

Tudorza™ Weekly TRx and NRx Share in COPD Market





Source: Forest, IMS Weekly NPA Market: COPD-Adjusted Market



Eklira now avaible in Canada





- Eklira now avaible in Canada under Tudorza™ Genuair®
- Canada 5th largest LAMA market in 2012 (growth rate of 7%)
- Co-promotion agreement with Forest

Other key LAMA geographies







Japan

South Korea

Australia

Status

Phase III completed

Filed in Q3 2013

Filed in Q1 2013

Next Steps

Completion of LTS* and Dossier submission

Regulatory feedback expected Q3 2014

Regulatory feedback expected Q1 2014

Partnered to









^{*} Long term safety

Our respiratory franchise moving forward

LAMA

Eklira®

- COPD
- BID
- Launched in 17 countries



LAMA + LABA

Aclidinium + formoterol

- COPD
- BID
- Filed in EU in October
- New FDA meeting expected in early 2014



LABA + ICS

Abediterol

- Asthma / COPD
- QD
- Entering phase IIb
- To be partnered worldwide (ex-Us)



MABA

Stepping stone to the triple combination

- COPD
- QD
- Started
 Phase I in
 September
 2013





Constella®

(linaclotide)

Commercial execution of Constella®

As of Sep 30th 2013



Available to Patients		;	Planned 2014	
⊕ UK	Germa	ny		
Denmark	Austria	ı		
• Finland	Switze	rland	7	New Launches
Norway	# Iceland	ı		
Sweden				

- Strongly synergistic with Eklira promotion (same sales force), both 80% prescribed by primary care physicians
- Positive SMC advice in June confirming acceptance for use in NHS Scotland



Sativex®

Pan European Commercialization of Sativex®

As of Sep 30th 2013



- Positive volume trends: +32% YoY.
- Pan-European rollout to continue 2013-14 for spasticity in MS.
- Topline results of oncological pain Phase III study reads out in 2014
- New Sativex® price agreed in Germany, stepping-up commecial efforts



Commercial wrap-up

Commercial execution wrap-up

	Countries present	Planned launches in 2014	
Eklira® / Bretaris® / Tudorza®	17	16	
Constella [®]	9	7	
Sativex [®]	10	6	

- Almirall has the right products, commercial capabilities, right market access to drive growth forward.
- Our partners Forest and Menarini have given us the global commercial footprint to compete successfully



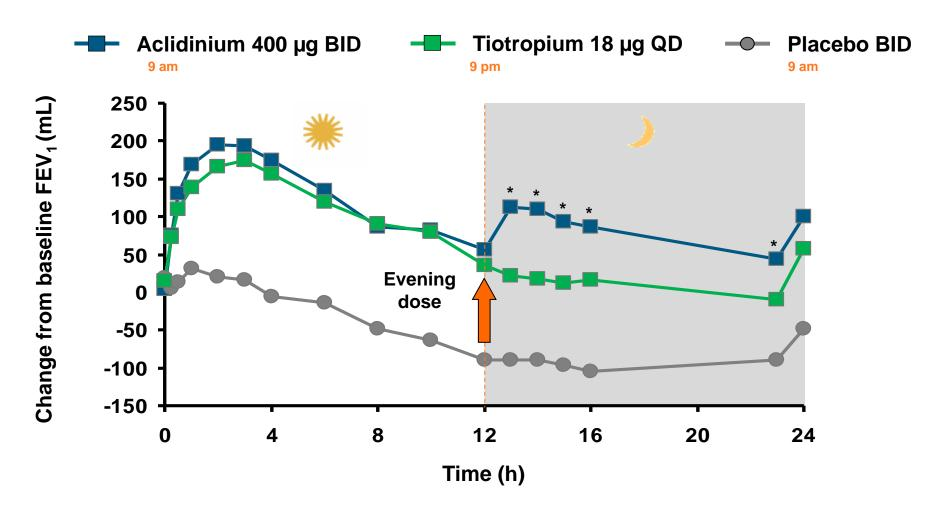
R&D Highlights

Bertil Lindmark, CSO



ERS highlights

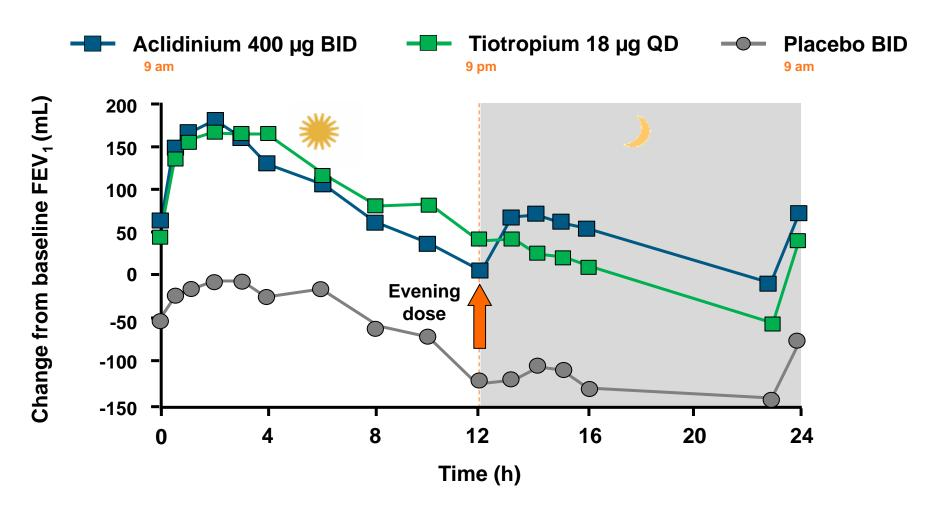
Aclidinium provides effective bronchodilation over 24 hours on Day 1 (Study LAS39)



*p<0.05 vs tiotropium Both treatments statistically significantly higher than placebo at all time points

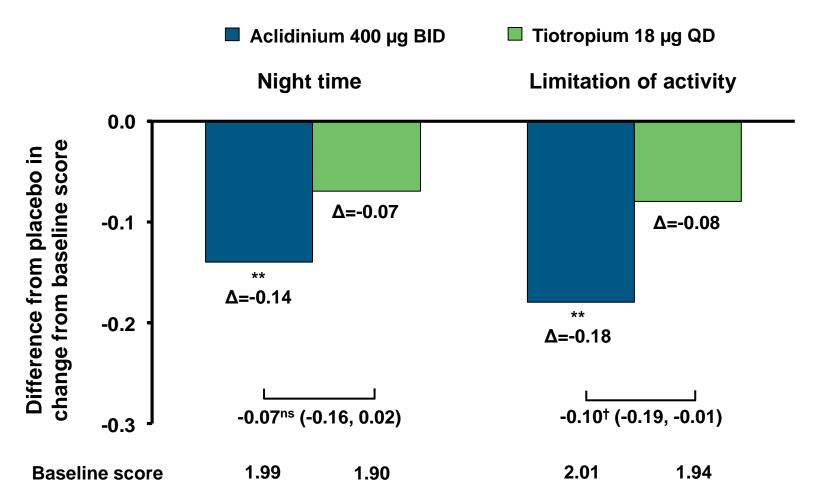


Aclidinium provides effective bronchodilation over 24 hours at Week 6 (Study LAS39)





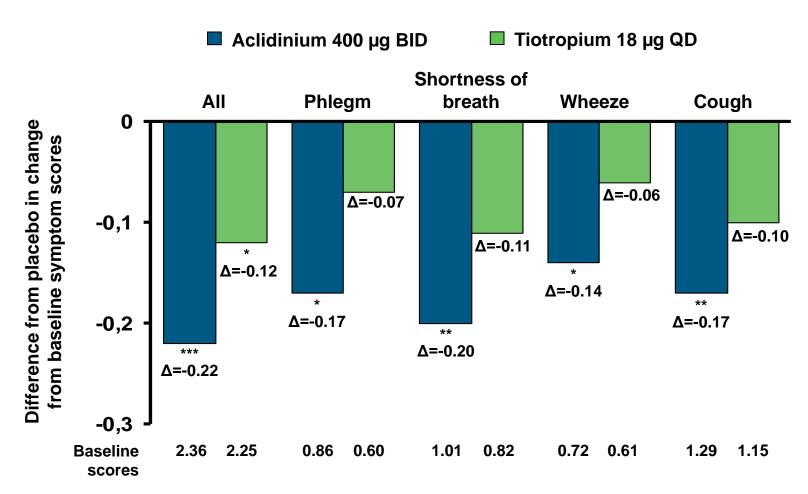
Aclidinium reduces the severity of night-time symptoms and limitations of morning activities at Week 6 (Study LAS39)



^{**}p<0.01 vs placebo; † p<0.05 vs tiotropium Severity of overall night-time symptoms: 1, did not experience symptoms; 5, very severe; limitation of activity: 1, not at all to 5, a very good deal Δ , comparison vs placebo



Aclidinium reduces the severity of early morning symptoms (Study LAS39)

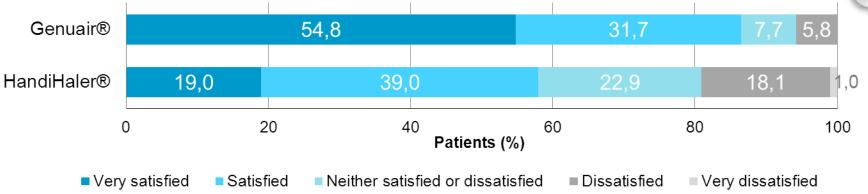


*p<0.05, **p<0.01, ***p<0.001 vs placebo Severity of overall early morning symptoms: 1, did not experience symptoms; 5, very severe; individual morning symptoms: 0 = no symptoms, 4 = very severe Δ , comparison vs placebo



Genuair®: a preferred inhaler device





Conclusions

- Genuair® is preferred over HandiHaler® by patients with COPD
- It is associated with greater patient satisfaction and fewer errors, including critical errors that impede delivery of sufficient dose or drug deposition in the lungs
- Administration of effective therapies via a device that is simple to use and accepted by patients may help to improve treatment outcomes in patients with COPD.



^{*} Doetie Gjaltema, Paul Hagedoorn, Floris Grasmeijer, Bernardus G Huijbers, Henderik W Frijlink, Anne H de Boer Department of Pharmaceutical Technology and Biopharmacy,** University of Groningen, Groningen, Netherlands **The University of Groningen developed the basic concept and air classifier technology (ACT) for Genuair.

Efficacy and Safety of Abediterol (LAS100977)

Study

- Adults patients with COPD received single doses of abediterol 0,625, 2,5, 5 and 10 μg via Breezhaler [®] and placebo in a 6-periods crossover study.
- The primary endpoint was change from baseline to trough FEV₁. Secondary endpoints included change from baseline in normalized FEV₁ AUC₀₋₂₄, and peak FEV₁. Safety tolerability and abediterol pharmacokinetics were assessed.

Results

A total of 63/70 randomized patients completed the study, with the following summarized data

	Abediterol, μg			Indacaterol, µg	
	0,625	2,5	5	10	150
Trough FEV₁	0,10	0,20	0,23	0,26	0,11
FEV1 AUC0-24	0,15	0,24	0,26	0,29	0,13
Peak FEV ₁	0,18	0,25	0,26	0,28	0,17

Conclusions

Single inhaled doses of abediterol 0,625-10 μg induced and maintained significant bronchodilation vs placebo and were well tolerated. The broncodilatory effect of abediterol 2,5, 5 and 10 μg was significantly greater than indacaterol 150 μg



CHEST highlights

US Combo pivotal trial at CHEST (AUGMENT Study)

CHEST: Chicago, 26-31th October 2013

Study

- 24-week, doubled-blind, parallel-group trial.
- 1692 patients with stable COPD were randomized
- Twice-daily (BID) fixed-dose combination aclidinium 400 μg + formoterol (FDC 400/12), aclidinium 400 μg + formoterol 6μg (FDC 400/6), aclidinium 400μg, formoterol 12 μg
- Coprimary endpoints were change from baseline to Week 24 in 1-h morning postdose FEV₁ (each FDC vs aclidinium contribution of formoterol) and in morning predose (trough) FEV₁
- Adverse events (AEs) were also assessed

Results

- At week 24, patients receiving FDC 400/12 and FDC 400/6 showed statistically significant improvements from baseline over aclidinium in 1-h postdose FEV₁ (108 mL, and 87 mL, respectively, both p<0,001)
- FDC 400/12 significantly improved through FEV₁ vs formoterol by 45mL (p=0,0102); numerical improvement of 26 ml was observed for trough FEV₁ with FDC 400/6 vs formoterol.
- The most common AEs (>5% of patients in any treatment group) were cough (FDC 400/12, 5,1%; FDC 400/6, 3,9%; aclidinium, 2.1%; formoterol, 3,0%; placebo, 3.6%) and nasopharyngitis (FDC 400/12, 4,8%, FDC 400/6, 5.1%; aclidinium, 3,6%; formoterol, 6,6%, placebo, 3,6%)

Conclusions

Each aclidinium/formoterol fixed-dose combination improved bronchodilation compared with monotherapies and was well tolerated, with a similar safety profile to either drug alone or placebo.



MABA update

MABA program

As of September 30th 2013

- Ongoing in-house development program with two NCEs synthesised so far
- Dual action molecule, stepping stone towards triple combination
- Preclinical character duly balances LAMA and LABA mechanisms of action
- Clear once-daily profile
- One of the NCEs (LAS190792) started Phase I in September with Genuair device
- Comparative data suggests competitive profile
- 2 MABA abstracts submitted al ATS 2014



R&D wrap-up

- Aclidinium + formoterol submitted for approval in EU, Eklira[®] in S. Korea
- New and positive data presented at ERS congress
- LAS190792 (MABA) Started Phase I
- On track to report topline phase III data in 2014: LAS41008 (psoriasis) and Sativex in oncological pain
- 22 abstract submitted to ATS 2014, including
 - 7 Abediterol (OD LABA)
 - 2 MABA
 - 12 Aclidinium + formoterol



Key takeaways

Eduardo Sanchiz, CEO



Solutions with you in mind

2013: Beginning the transformation

Executing on platforms of growth

- Eklira[®] rollout and uptake progressing well in US and EU
- Constella[®] and Sativex[®] entering new countries
- Nearly 30 country launches performed in 2013, up to 30 additional planned in 2014

Progressing our pipeline

- Aclidinium + formoterol filed in EU, FDA meeting targeted early 2014
- Positive data presented at respiratory congresses
- MABA Started Phase I
- Abediterol partnering discussions continue

Financials

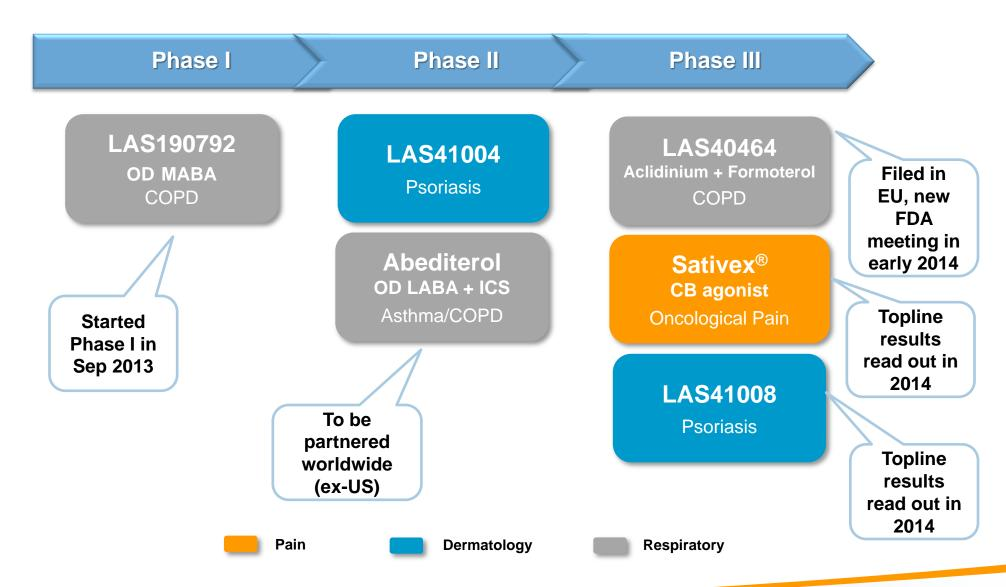
- Guidance reiterated in 2013
- Profitable growth in 2014 : balancing investments and results



Appendixes

A pipeline with significant upside

Preclinical projects not included





Q3 vs Q3

	2013	2012	% 3Q13	
€ Million	3Q	3Q	vs 3Q12	
Total Revenue	201,0	285,2	(29,5%)	
Net Sales	167,5	157,1	6,6%	
Other Income	33,5	128,1	(73,8%)	
Cost of Goods	(57,5)	(68,1)	(15,6%)	
Gross Profit	110,0	89,0	23,6%	
% of sales	65,7%	56,7%		
R&D	(33,0)	(38,8)	(14,9%)	
% of sales	(19,7%)	(24,7%)		
SG&A	(109,0)	(95,7)	13,9%	
% of sales	(65,1%)	(60,9%)		
Other Op. Exp	(1,6)	(0,1)	n.m.	
% of sales	(1,0%)	(0,1%)		
EBIT	(0,1)	82,5	(100,1%)	
% of sales	(0,1%)	52,5%		
Depreciation	17,6	16,4	7,3%	
% of sales	10,5%	10,4%		
EBITDA	17,5	98,9	(82,3%)	
% of sales	10,4%	63,0%		
Sale of noncurrent assets / Other	(5,1)	0,6	n.m.	
Net financial income / (expenses)	(1,5)	(1,1)	36,4%	
Profit before tax	(6,7)	82,0	(108,2%)	
Tax	10,9	(17,6)	(161,9%)	
Net income	4,2	64,4	(93,5%)	
Normalized Net Income	4,2	64,4	(93,5%)	



Balance Sheet

€ Million	September 2013	% of BS	December 2012
Goodwill	269,7	20,1%	270,3
Intangible assets	345,3	25,8%	358,2
Property, plant and equipment	153,8	11,5%	157,0
Financial assets	9,6	0,7%	8,8
Other non current assets	280,6	20,9%	251,4
Total Non Current Assets	1.059,0	79,0%	1.045,7
Inventories	92,2	6,9%	92,4
Accounts receivable	92,5	6,9%	98,8
Cash & equivalents	48,7	3,6%	52,3
Other current assets	47,8	3,6%	66,9
Total Current Assets	281,2	21,0%	310,4
Total Assets	1.340,2		1.356,1
Shareholders equity	944,5	70,5%	923,7
Non current liabilities	156,1	11,6%	183,0
Current liabilities	239,6	17,9%	249,4
Total Equity and Liabilities	1.340,2		1.356,1



Cash Flow

€ Million	Sep 2013 YTD	Sep 2012 YTD	
Profit Before Tax	(2,5)	97,5	
Depreciation and amortisation	51,7	49,6	
Change in working capital	(2,0)	(1,8)	
Other adjustments	2,0	(22,9)	
Cash Flow from Operating Activities (I)	49,2	122,4	
Financial Income	0,3	2,8	
Investments	(48,0)	(43,3)	
Divestments	0,0	1,2	
Cash Flow from Investing Activities (II)	(47,7)	(39,3)	
Finance Expense	(3,3)	(5,9)	
Dividend distribution	(0,8)	(1,2)	
Capital increase/ (decrease)	(0,1)	0,0	
Debt increase/ (decrease)	0,0	(136,2)	
Other cash flows	(0,9)	0,8	
Cash Flow from Financing Activities	(5,1)	(142,5)	
Cash Flow generated during the period	(3,6)	(59,4)	
Free Cash Flow (III) = (I) + (II)	1,5	83,1	



Zoom in – Other Income

Includes:

€ 10.8 MM of co-development revenues

€ 45.4 MM linked to upfront and milestones received (Eklira®)

€ rounded million	YTD YTD	% var
	Sep 2013 Sep 2012	70 V G1
Co-development agreements	56,2 142,6	(60,6%)
Co-promotion agreements	16,4 11,1	48,3%
Product promotion collaboration	3,8 9,4	(59,6%)
Other	23,7 12,6	88,9%
Total Other Income	100,1 175,6	(43,0%)

Includes income from co-promotion and distribution agreements

Includes € 19.9 MM of capitalisation of aclidinium line extensions and royalties from partners



Sales breakdown by Region and by main Therapeutic Area

By Region

€ rounded million	YTD Sep 2013	YTD Sep 2012	% var
Spain	194,9	220,3	(11,6%)
Europe & Middle East	219,0	217,7	0,6%
America, Africa & Asia Pacific	84,3	79,5	6,0%
Corporate	13,2	13,5	(2,4%)
Total	511,3	531,1	(3,7%)

By Therapeutic Area

€ rounded million	YTD	YTD	% var
	Sep 2013	Sep 2012	,,,,,,,,,,,,,,,,,,,,,,,,,,,,,,,,,,,,,,,
Respiratory	154,8	139,4	11,1%
Gastrointestinal and Metabolism	103,7	110,1	(5,8%)
Dermatology	99,2	97,8	1,5%
CNS	62,0	65,4	(5,2%)
Cardiovascular	32,9	52,1	(36,7%)
Osteomuscular	31,8	36,1	(11,9%)
Urological	12,7	14,6	(13,6%)
Other therapeutic specialties	14,2	15,6	(8,8%)
Total	511,3	531,1	(3,7%)



€ rounded million		YTD Sep 2013	YTD Sep 2012	% var
Eklira® and others (aclidinium bromide)		60,9	24,5	148,5%
Ebastel® and others (ebastine)		56,3	72,4	(22,3%)
Almogran® and others (almotriptan)		41,5	43,0	(3,5%)
Tesavel® & Efficib® (sitagliptin)		34,4	32,4	6,1%
Plusvent® (salmeterol & fluticasone)		32,7	38,1	(14,1%)
Solaraze® (diclofenac sodium) & Actikerall® (5-FU/SA)		23,9	23,6	1,2%
Airtal® and others (aceclofenac)		21,3	22,9	(7,3%)
Decoderm® and others (flupredniden)		16,2	14,8	9,5%
Parapres® (candesartan cilexetile)		15,6	26,6	(41,2%)
Balneum® (urea oil)		13,3	13,7	(3,3%)
Almax® (almagate)		13,0	13,4	(2,8%)
Pantopan® (pantoprazole)		11,9	11,8	0,5%
Elecor® (eplerenone)		10,8	10,4	3,5%
Cleboril® (clebopride)		10,8	10,4	3,0%
Cidine® and others (cinitapride)		7,5	10,8	(30,5%)
Other	•	141,4	162,1	(12,8%)
Total Net Sales		511,3	531,1	(3,7%)



2014 Financial Calendar


Event	Release date
FY 2013 Financial results	24 th February 2014
Q1 2014 Financial results	12 th May 2014
H1/Q2 2014 Financial results	28 th July 2014
Q3 2014 Financial results	10 th November 2014



For further information, please contact:

Jordi Molina
Investor Relations
Ph. +34 93 291 3087
jordi.molina@almirall.com

Or visit our website: www.almirall.com





Solutions with you in mind